
## VISUAL JOURNAL

Contour with Accents

## Requirements


- Create an <u>observational image</u> that spreads over two pages
  - DIRECT observation is always great, but your could choose to observe a photo reference, as long as it is your own
- Use <u>contour line</u>- primarily- to render your image
- Go back in with <u>colorful accents or shaded accents</u> in your choice of colored media: watercolor, colored pencil, or marker... do not color or shade the entire thing... Leave portions of your drawing open to the white of the page
- Incorporate some <u>text</u> in your piece. Some options:
  - Over or underlap the images, use it decoratively, use it an observational notes, use quotes, song lyrics, create a narrative, write a poem, make a list.... Etc.
- Optional: incorporate a <u>collaged element</u>. (the collaged element could also add color or texture)






http://www.makeawesomeart.com/2015/03/travel-journal-in-transi/














Patperry.net



https://laurenevansillustration.wordpress.com/2013/12/27/time-passing-artist-research/


 Incredible drawing, <u>BUT FOR YOUR Visual Journal</u>, please fill the space more, plus add color



■ Nice, <u>BUT FOR YOUR Visual Journal</u>, please cover two pages, seamlessly



■ Nice, <u>BUT FOR YOUR Visual Journal</u>, please cover two pages, <u>seamlessly</u>



■ Love this, <u>BUT FOR YOUR Visual Journal</u>, please add some color

